

Library Guide 2024/2025







The Library is Essential

For your studies, you will need the librarybooks and electronic resources, individual and group study rooms, relaxation spaces, smart devices, computers, internet access, training, and consultations.

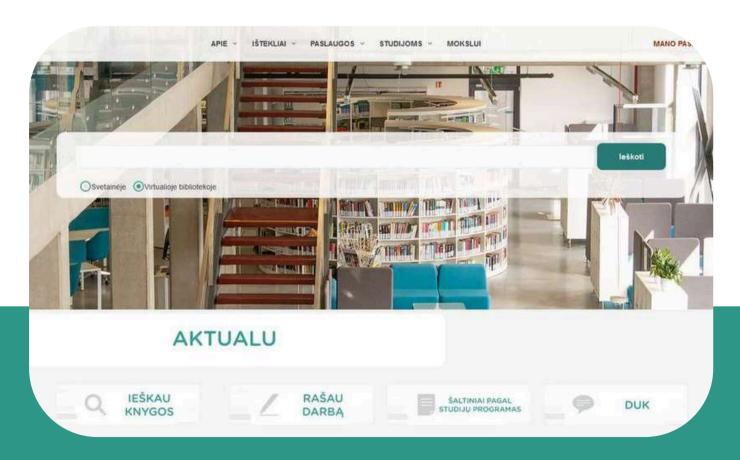
If you use the library, your studies will be successful!

Find the Library

Pramones Avenue 22A, Kaunas



biblioteka.kaunokolegija.lt/en



II AUKŠTAS

Don't Get Lost in the Library

In the VirtualLibrarymap, locate the necessary books, shelves, and study areas.

biblioteka.kaunokolegija.lt/map



Come to the Library

Working Hours

I-IV from 8am .to 7pm. V from 8am. to 5pm.

- On the last friday of the month, the library serves readers until 1 pm.
- The library is closed on national holidays.
- On the eve of holidays, the library closes 1 hour earlier.
- During the summer vacation period (July to August), the library is open on weekdays from from 8 am. to 3 pm.

If the doors of the building where the library is located are locked, you can enter the library through the faculty buildings.

Make use of electronic services and resources at any time of day or night!

Ask the Library



Email:

biblioteka@go.kauko.lt



Telephone: +370 (37) 751 132



When you arrive at the library:

Pramones Av. 22A, Kaunas

Learn More Extensively







bet kur jraše 🔻

Nauja paieška Žurnalų paieška Standartų paleška Prenumeruojamos duomenų bazės eLABa ištekliai

Įveskite paieškos žodžius

liskas 🔻

su žodžiais 🔻

Viskas 🔻



The library offers you nearly half a million reliable sources for your studies and writing assignments. All you need to do is choose the Virtual Library at vb.kaunokolegija.lt/en.

In the Virtual Library, you will also find information about printed books available at the library that you can borrow and take home.

Kauno kolegijos virtuali biblioteka

Tai informacijos šaltinių paieškos sistema, veikianti vieno langelio principu ir galinti pateikti paieškos rezultatus iš įvairių išteklių: kolegijos bibliotekos katalogo, kolegijos institucinės talpyklos, kolegijos publikacijų duomenų bazės, prenumeruojamų duomenų bazių ir atvirosios prieigos išteklių.

Informacijos paiešką galima atlikti visuose ištekliuose arba pasirinkti kurį nors vieną reikiamą išteklių (pvz. bibliotekos katalogą). Viršutiniame meniu galima pasirinkti naršyti žurnalų pavadinimuose, vartotojų sukurtose žymėse ar kituose sąrašuose, ieškoti laikraščių straipsnių. Surastus paieškos rezultatus galima atsirinkti pagal reikiamą laikotarpį, šaltinių rūšis, prieinamumą ir kita. Surastų šaltinių įrašus galima išsisaugoti, cituoti (gauti aprašo kopiją literatūros sąrašui pagal APA taisykles) ir kt.

Virtuali biblioteka yra susieta su bibliotekos interaktyviu žemėlapiu. Suradę bibliotekos knygą ir spragtelėję žemėlapio ikoną, atsivėrusiame žemėlapyje matysite lentyną, kurioje padėta ieškoma knyga.

Norėdami įtraukti Virtualios bibliotekos adresą į adresyną, naudokite trumpąją nuorodą: vb.kaunokolegija.lt

Kaip naudoti biblioteka?

Galite sužinoti nud bibliotekos mokyr bibliotekos svetair

Prašome pris

Norėdami užsakyt knygas, pažiūrėti s knygų sąrašą, prat laikotarpį, turite p pašto vardu (iki @

Prisijungę taip pat paieškos rezultata naujienų siuntimą lentynoje pažymė

Log in to Your Account

Log in to your account when you want to order library books online, check and extend the due dates for books, view fines for overdue books, and access subscribed electronic sources.

- Log in to your account on the Virtual Library at vb.kaunokolegija.lt/en using your Kauno kolegija Higher Education Institution email username (before the @) and password.
- Once logged in, click on your last name, and then select "My Account".

Find out how to log in to your account by watching the video.

Write Excellent Academic Papers

- Choose suitable information sources for your studies.
- Use information sources properly in your written assignments: cite, paraphrase, and provide references.
- Learn how to write papers in the library workshops and on library website biblioteka.kaunokolegija.lt/en.

Plagiarism prevention is implemented at the Kauno kolegija Higher EducationInstitution. Student papers are checked using the Turnitin text similarity detection program.



Read Electronic Manuals

Subscribed manuals and other sources can be accessed within the Kauno kolegija Higher Education Institution's internet network or by logging in with your Kauno kolegija Higher Education Institution's email username and password.

Find resources related to your study program on the library's webpage under "Resources by Topics".

Borrow Books for Home Use

When you are at the library:

- Find book information in the Virtual Library.
- Check information about the book's loan period and location.
- Locate the book on the shelf.
- Borrow the book using the selfservice device.

When you are at home:

- Find the book in the Virtual Library.
- Log in to your account and order the book online.
- Receive information via the Kauno kolegija Higher Education Institution library's email.
- Come to the library to pick up the book.

To learn how to order a book, watch the video.

Don't Forget the Document

If you want to borrow books for home use, you must have one of these documents:

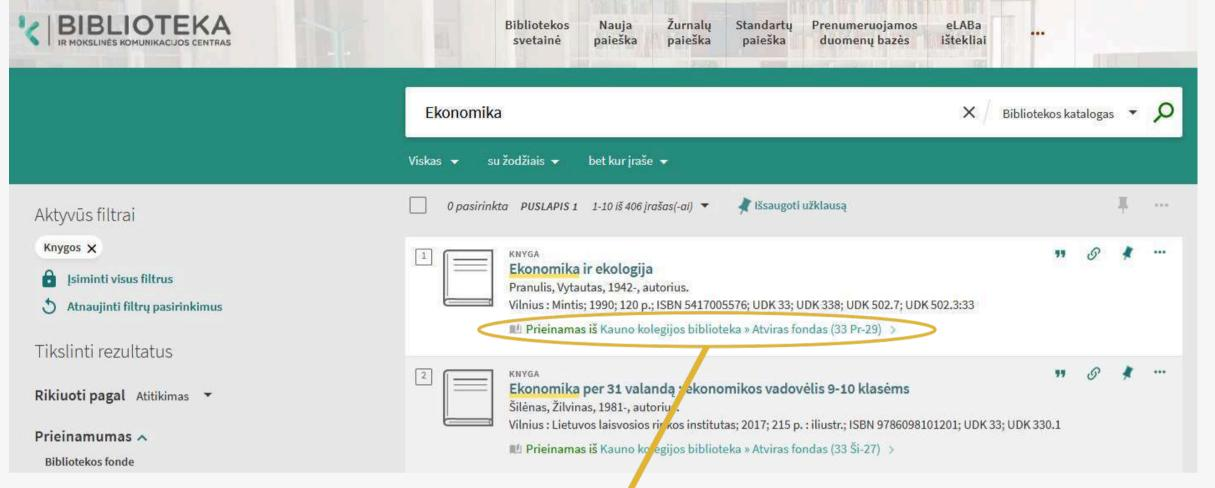
- student ID;
- identity card;
- passport

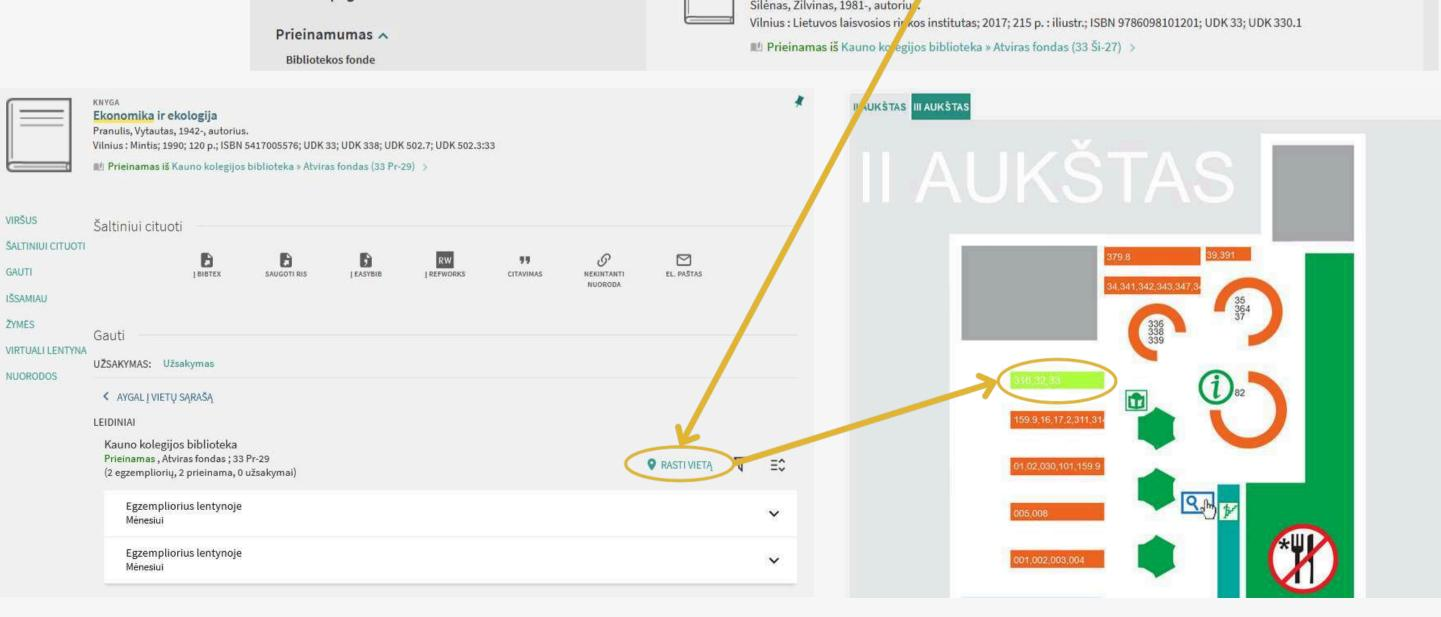
- You can only borrow books using selfservice devices with an identity card or a student ID.
- If you cannot borrow books or your student ID is not working, please contact itpagalba@go.kauko.lt for assistance.

Find a Book in the Library

- 1. Perform a search in the Virtual Library using the book's title, author, or subject.
- 2. Check the borrowing conditions in the Virtual Library: loan period and availability of copies for home borrowing.
- 3. Note down the book's call number.
- 4. Click on "LOCATE" and check the map to see where the book is located on the shelf.
- 5. Go to the designated shelf and locate the book using its call number.

Find out how to locate a book in the library by watching a video.





316 SOCIOLOGIJA. SOCIOLOGINIAI TYRIMAI 316 3 SOCIALINĖS GRUPĖS. KONFLIKTAI 316 4 SOCIALINIS VYSTYMASIS 316 6 SOCIALINIS ELGESYS. SOCIALINĖ PSICHOLOGIJA 316 7 KULTŪROS SOCIOLOGIJA 316 77 VISUOMENĖS INFORMAVIMO PRIEMONĖS (MEDIA) 32 POLITIKA 323 VIDAUS POLITIKA 323 VIDAUS POLITIKA 327 7 TARPTAUTINIAI SANTYKIAI. ES KLAUSIMAI 33 EKONOMIKA 330 EKONOMIKOS MOKSLAI 330.3 INVESTICIJOS. INOVACIJOS 332 REGIONŲ EKONOMIKA 332.6 ŽEMĖS KAINA. NEKILNOJAMASIS TURTAS 334 EKONOMINIO BENDRADARBIAVIMO FORMOS

Understand the Book's Call Number

The book's call number is a combination of numbers and letters that indicates the book's subject and its location on the shelves. It is written in the Virtual Library and on the book itself. The subject number is written on the shelf and on shelf tabs.



Don't Get Lost Among the Shelves

Books on the shelves are arranged according to the Universal Decimal Classification (UDC) into 10 thematic sections, and within them, into subsections.

In the thematic subsections, books are first organized in Lithuanian, followed by foreign languages, and then textbooks.

Within the subsections, books are arranged in alphabetical order by the author's mark or signature.









Select the Books You Need

- Look not only at book titles but also at their content. A narrower topic may be in a broader-themed book.
- The book you need may not be on the shelf but available in an electronic format in the database.
- A similar-themed book may be in a different thematic section.

Please do not re-shelve books that you have read or browsed independently, as the library tracks their usage. If you do not borrow books for home use, place them in boxes provided next to the shelves.

Return Books on Time

- Books can be borrowed for a week, month or semester. Books return it at the time specified in your account, because if you are late you willhave it pay overdue fee.
- If you still need the books, you can extend the return period in your account. You will not be able to renew: books issued for the semester, when you are late in returning the books, when the books have been ordered by other readers.
- The library sends reminders by email, but you are responsible for returning books on time.
- Return books using the self-service devicein the library, or if the library is not open, drop them in the book return box at the entrance of the library on the second floor.

Learn how to extend the book return period by watching the video.

Learn how to return books by watching the video.

Don't be in Debt

Overdue fee is charged for books borrowed and not returned on time:

• the amount of the overdue fee is 1 euro cent for each book, on each late working day of the library.

First, ask how much you need to pay, because:

- overdue fee does not have to be paid until it exceeds 2 euros;
- the library has a set maximum amount of late interest and may sometimes pay less than calculated.

If you have more than 2 euros of unpaid late fees, when returning the books, the library system will not allow you to extend the deadline for returning the books you have and will block the borrowing of other books. After paying the late fees, you will be able to borrow books again.

Where to print?

Printing services are provided by the Advertising and Media Center (Pramones Ave. 20, 1st floor, room 1-96 or room 1-97), which is open on weekdays from 8 a.m. to 4:30 p.m.

Alternatively, you can print it yourself using the self-service device in the Study Center (Pramones Ave. 22A, 4th floor, room 402).

The library does not provide printing services.



Be ethical

The library spaces are beautiful, open to all and permeable to sound.

Respect others' need to focus and study. Follow the etiquette and library rules, don't talk loudly, listen to recordings with headphones, don't eat, hang your coat or jacket on hangers, don't put backpacks and handbags on the tables.

When studying, conducting research, writing study or research papers, using the works of other authors, observe the principles of academic ethics and copyright provisions. This will help your successful studies!

WE ARE WAITING FOR YOU IN THE LIBRARY!